CHAMPIONDOOR®

Crane doors





CHAMPIONDOOR®

Crane doors

The openings of bridge cranes are in a bad place in terms of energy economy, ie at the roof line. Traditional crane hatches cannot be closed tightly, energy is consumed and working conditions suffer. Champion Door overhead crane doors are airtight and are specifically designed to eliminate the problems of traditional crane hatches. In the T-model door, the lower part can be used separately as a passage, so that heated or cooled air cannot escape from the building. This provides obvious savings in energy costs. And when you want to drive the bridge crane out, lift the whole door up. The door fabric is always UV-protected and can be delivered with burglary protection or windows, etc. The product selection also includes a comprehensive range of different control options and safety equipment. Crane doors are always tailor-made. The doors have no size limitations.



MAIN FEATURES

- 2-fabric fold-up fabric lift door
- wind load resistance= wind classes 2-5
 with additional thermal insulation,
- U-value up to 0.57 W / (m² K) (EN12428)
 opening speed = 0.16... 0.5 m / s
 PVC fabric weight 900g / m²

COLOR OPTIONS

Standard colors: white, light gray, gray, blue

red, yellow, light blue, dark blue, green, dark green, matte red, black and translucent



OPTIONAL

- vision panelsadditional thermal insulation
- soundproof fabric
- burglar-resistant door fabrictranslucent fabric
- special door fabrics for extreme temperatures 60 °... + 200 °
- radio control
- door control from an external source
- warning devices (audio signal and flashing lights)

SPECIAL EQUIPMENT

- ATEX features for potentially explosive premises
 hydraulic emergency opening function
 SRC remote control



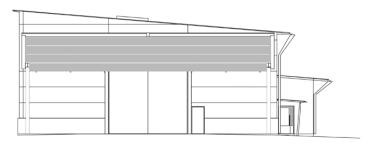
KEY ADVANTAGES

- lighter construction lower construction costsreliable in demanding conditions

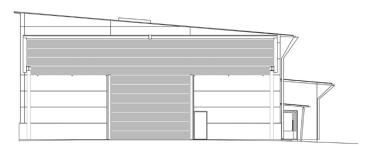
- long lifetimelow life cycle costs
- good corrosion resistancecompact construction
- low power consumption

TECHNICAL SPECIFICATIONS AND ACCESSORIES **MAIN FEATURES U** value With additional thermal insulation, up to 0.57 W / (m² • K) (EN12428) Wind load resistance Wind classes 2-5 Maximum door size No size limit The control system Electronic and programmable (s) Control 3-button control Impulse control (o) Radio control (o) Traction control (o) Radar control (o) Induction loop control (o) Safety equipment Fall arresters (s) Impact sensor in bottom beam (o) Wind locks (o) **Photocell** (o) Laser light curtain (o) Optional Windows (o) Additional thermal insulation (o) Soundproof insulation (o) Burglar resistant fabric (o) Hydraulic emergency opening (o) Touch screen operation (o) Secure remote control SRC (s) = standard (o) = optional

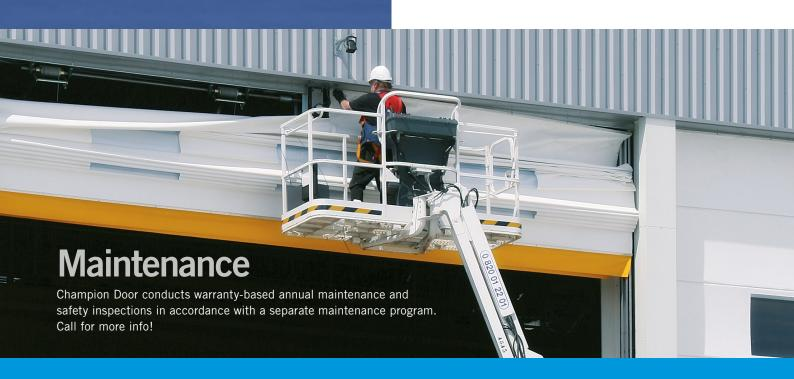
Crane door models:



Basic model in which the top opens that the crane can be driven out.



T-model, where the middle part can be used as a passage opening, and when fully raised, the crane can be driven out.



CHAMPIONDOOR®

Champion Door Oy

Head office / Factory, Hopeatie 2, FI-85500 Nivala, Finland, Phone +358 8 445 8800, info@championdoor.com
Champion Door France, 55 avenue de Colmar, 92500 Rueil Malmaison, Tél +33 147 202 314, france@championdoor.com
Liaison Office UAE, B.O. Box 263038, Dubai, UAE, Tel. +971 488 103 31, uae@championdoor.com
Branch Office US, Champion Door, 5718 Westheimer, Suite 1000, Houston TX 77057, Tel (713)-352-0403, us@championdoor.com